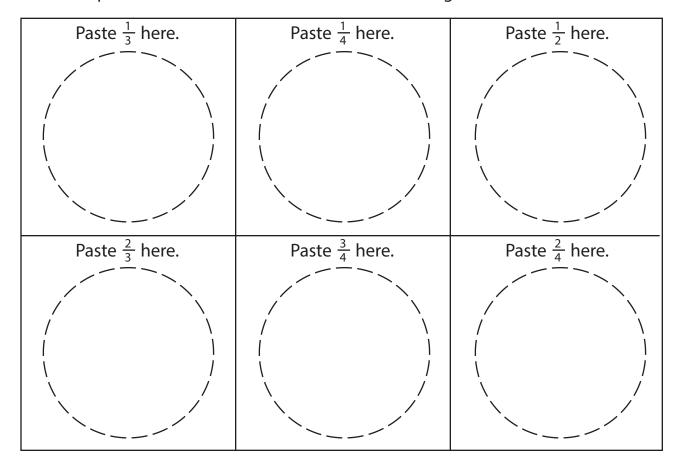
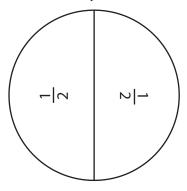
## **Fractions**

Name\_\_\_\_\_ Date\_\_\_\_

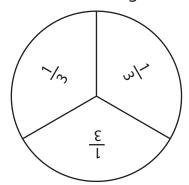
- ① Color the circles at the bottom of the page.
- ② Cut on the straight dotted line.
- 3 Carefully cut out the colored circles.
- 4 Cut along the lines to make halves, thirds and fourths.
- ⑤ Paste pieces into the dotted circles below according to directions.



Color this circle yellow.



Color this circle orange.



Color this circle red.

